Deloitte.



Women @ Work 2023 A Global Outlook

A letter from Michele Parmelee and Emma Codd



Now in its third year, Deloitte's Women @ Work: A Global Outlook report explores the experiences of 5,000 working women across 10 countries.

Our 2022 report painted a deeply concerning picture: a significant number of women reported experiencing burnout, non-inclusive behaviors in a workplace context, and challenges while hybrid working. This perhaps explains why our 2023 report finds that more women left their employer in the past 12 months than in 2020 and 2021 combined.

However, this year's report offers some glimpses of improvement. Rates of burnout have dropped. Non-inclusive behaviors have declined. And women are reporting more positive experiences with hybrid work.

While this is encouraging news, an overwhelming number of women around the world still face these challenges. And our data shows that other factors have worsened. The number of women who feel unable to switch off from work has increased, indicating an ever-growing "always on" culture. And the number of women who feel comfortable disclosing mental health concerns to their employer has decreased—despite more than a third of women rating their mental health as poor/very poor.

This year's research also shed light on the stigma that continues to exist around women's health. One in five respondents revealed they experience health challenges related to menstruation or menopause. A startling number of these women work through any symptoms, pain, or discomfort, and, for those who do take time off work, many don't feel comfortable disclosing these challenges as the reason.

Women want more flexibility—not only around where they work, but when they work—but they still aren't getting it. Lack of flexibility was one of the top-cited reasons for women who chose to leave their employer in the past 12 months. And many don't feel able to ask for flexible working arrangements, with an overwhelming majority of women feeling that doing so would affect their career progression. Meanwhile, women continue to have a significant workload at home, with the majority of women bearing the most responsibility for household tasks.

Our 2023 research shows that despite some improvements over the past year, many women are still not getting what they want or need from their employers. They are clear on what will make a difference in helping them thrive at work—and it's equally clear what actions they will take if they don't receive this. We hope that this report provides employers with rich and valuable insights into the experiences of working women and enables them to take much-needed action to truly embed gender equality in the workplace.



Michele Parmelee Deputy CEO and Chief People & Purpose Officer Deloitte Global



Emma Codd Global Inclusion Leader Deloitte Global

Executive summary



Since 2021, Women @ Work: A Global Outlook has provided deep global insights into the views of women when it comes to their experiences in the workplace. The picture has not been a positive one: 2021's findings were dominated by the negative impact of the pandemic on women, while 2022 showed an equally concerning and stark picture of increasing exposure to non-inclusive behaviors, burnout, and challenges with hybrid working.

Although the responses of 5,000 women across 10 countries in this year's report show some glimpses of improvement, the underlying data emphasizes how much work remains to be done. There are a number of critical aspects of women's experiences in the workplace that have either not improved or—in some cases—worsened. This year's survey also explores additional factors that impact women's lives, which paint a picture of women who work through pain and discomfort, assume the majority of domestic responsibilities, and are concerned about their rights and personal safety.

Key insights include:



Drop in burnout represents some progress, but mental health is still poor—and stigma remains

Although this year has seen a significant decrease in women who report feeling burned out—just under 30% versus 46% last year—and respondents rate their overall mental well-being as slightly better than last year's, the picture remains concerning. Over a third (35%) rate their mental well-being as poor/very poor and, similar to last year, around half of respondents report that their stress levels are higher than a year ago. Fewer women say they get adequate mental health support from their employers, and several factors point to persistent workplace mental health stigma. For example, the number of women who feel comfortable talking about mental health in the workplace has dropped significantly from 43% in 2022 to 25% in 2023. And fewer feel comfortable disclosing mental health challenges as the reason they take time off work (39% in 2022 compared to just 25% in 2023). Pressure to be "always on" is also worse, with only 37% of women saying they are able to switch off from work compared to 45% in 2022. All this is set against a backdrop of worry when it comes to mental health, with more than half of women rating their mental health as a top concern.



When it comes to menstruation and menopause, many women often struggle in silence

Around one in five women report experiencing health challenges relating to menstruation or menopause. Among the 15% of women who report experiencing health challenges related to menstruation, over 40% say they work through the pain and discomfort. Nearly 1 in 5 (19%) say they have taken time off for symptoms related to menstruation but did not disclose the real reason why—and a small number (7%) report that they disclosed the reason but believe that doing so adversely impacted their career. The picture with menopause is less stark: of the nearly 10% of all respondents who report experiencing challenges related to menopause, one in five say they work through any pain or discomfort and nearly 30% say they have disclosed these challenges as a reason for taking time off and have received support from their employer. However, an element of stigma remains. For example, nearly 20% who took time off for these health challenges did not disclose the real reason, 10% wouldn't feel comfortable disclosing menopause as the reason they're taking time off, 6% believe that disclosing in the past negatively impacted their career, and for 5%, their employer's lack of support post disclosure was a factor in them leaving their job.

Executive summary





Broader concerns about women's rights, financial security, health, and personal safety prevail

When asked to rate their concerns about external factors outside of the workplace and societal issues, respondents cited the rights of women as their top concern (59%), followed by financial security (58%), physical and mental health (both at 56%), and personal safety (54%). This is perhaps not surprising after a year when women's rights have been repeatedly challenged around the world, concerns about personal safety persist, and as worries about the broader economic environment remain.



Women bear the greatest responsibility for household tasks, and often feel they need to prioritize their partners' careers

Despite the fact that 88% of respondents work full time, nearly half of them have primary responsibility for domestic tasks such as cleaning or caring for dependents. Only around 10% say that these responsibilities fall to their partner. Only around one in 10 women are the primary income source for their family, compared to over two thirds who say their partner is the primary provider. Nearly four in 10 women overall say they feel they need to prioritize their partner's career over their own; notably, even for women who are primary earners, one in five still feel pressured to prioritize their partner's career. This potentially creates a vicious circle which limits women's chances of earning more.

Women want more flexibility at work, but it is still not a reality for many—and this is impacting their career choices

More survey respondents have left their jobs in the past year than in 2020 and 2021 combined. Lack of flexibility around working hours is one of the top three reasons women left their employers in the past year and is the top reason cited by women who are currently looking to leave their employer. Yet, an overwhelming 97% of women believe that asking for flexible work arrangements could adversely impact their chances of promotion at work and 95% feel their workloads won't be adjusted accordingly. The benefits of flexible working when it comes to retention are also clear: two-thirds of women plan to stay for more than three years, compared to 19% of women who have no flexibility.

Hybrid work experiences are improving, but challenges remain

Nearly four in 10 (37%) women with hybrid work arrangements report experiencing exclusion from meetings, decisions, or informal interactions, a significant decrease from the nearly 60% of women who experienced this in 2022. And 30% of hybrid workers say they don't have enough access to senior leaders, compared to 45% in 2022. Despite these modest improvements, the numbers are still concerning. This year's data also reveals a decline in women's experiences when it comes to predictability and flexibility in their working pattern and being expected to go into the office despite messaging to the contrary. Interestingly, when asked to reflect how a mandated return to the office would impact them, more than a quarter of women said they would ask to reduce their hours, that it would negatively impact their mental well-being, and around one in 10 would start looking for a new job.



Women are still experiencing non-inclusive behaviors—and many are still not reporting them to their employers

Forty-four percent of respondents reported experiencing harassment and/or microaggressions in the workplace over the past year. While this is a significant decrease from the 59% who reported this in 2022 (and 52% in 2021), it remains that nearly half of women have experienced this behavior. Similar to last year, the majority of behaviors experienced were microaggressions, but this year reporting of these behaviors has increased, with 44% reporting the experience to their employer—a notable increase from 23% in 2022. However, among those who experienced harassment, there has been a decrease in reporting those experiences to their employers, with only 59% reporting it to their employer versus 66% in 2022. The top reason women gave for not reporting non-inclusive behaviors to their employer was that they didn't feel the behavior was serious enough to report.

Women in under-represented groups still face more challenges in the workplace

Similar to the previous two reports, the 2023 research found that women in under-represented groups face more significant challenges than the overall sample when it comes to mental health, non-inclusive behaviors, work/life balance, and burnout. For example, while they are more concerned about their mental health, they are less likely to feel that they will get adequate support from their employer, to take time off from work for mental health reasons, or to feel comfortable disclosing mental health as a reason for taking time off work. When it comes to non-inclusive behaviors, more than half (54%) report experiencing microaggressions in the workplace, compared with 39% of the overall sample, and 13% report experiencing harassment, compared with 9% of the overall sample. These experiences may help explain why our research also found that women in under-represented groups feel less favorably about their employer: nearly half of these respondents say they would not recommend their employer to others.

Gender Equality Leaders remain few and far between

The proportion of women who work for Gender Equality Leaders—organizations that, according to the responses of the women surveyed, foster inclusive cultures that support them and promote mental well-being—remains at 5%, the same as last year. Women who work for Gender Equality Leaders continue to report more positive mental health, are more likely to recommend their employer to others, have a working pattern that they are happy with, and are less likely to experience non-inclusive behaviors. They are also less likely to work through symptoms relating to menstruation and menopause. These women all plan to stay longer with their employer—none of the women surveyed who work for Gender Equality Leaders were looking for a new role and nearly 70% plan to stay with their current employer for three years or more.

Table of contents

- 1. <u>Amid glimpses of progress, women's mental health is still poor</u> <u>and stigma remains</u>
- 2. When it comes to women's health, many are suffering in silence
- 3. Factors outside of the workplace also take a toll
- 4. <u>Women are seeking more flexibility and making career choices</u> <u>accordingly</u>
- 5. <u>Hybrid working is getting better—for some</u>
- 6. <u>Non-inclusive behaviors remain but are declining—and more</u> women are reporting microaggressions to their employers
- 7. The Gender Equality Leaders are benefiting from doing it right



1 Amid glimpsos of progress

Amid glimpses of progress, women's mental health is still poor—and stigma remains



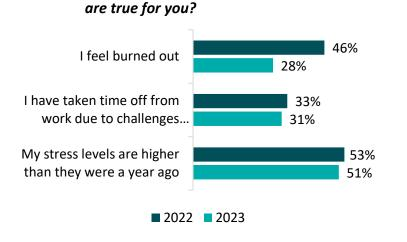
Signs of progress

The 2022 Women @ Work research told an alarming story about women's mental well-being one of burnout, increased stress levels and poor mental health.

These challenges persist in 2023, but there are some signs of improvement.

- Fewer women say they feel burned out (28% compared with 46% last year).
- The proportion of women rating their mental health as "good" has increased slightly (43% compared with 39% last year), but more than a third of women still rate their mental health as poor.
- Although 51% of women say they feel more stressed than they did a year ago, this is a small improvement from 2022 (53%).

While these figures represent some improvement over 2022, burnout, stress, and poor mental health are clearly still causes for concern for many women.



Which of the following statements

How would you rate the following aspects of your life today?

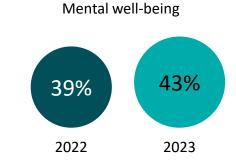


Chart shows percentage answering "good" or "extremely good"

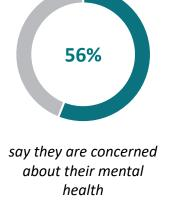


Mental and physical health still a concern and women are struggling to switch off

This year's research also unearths concerning declines in some critical aspects of women's mental well-being:

- More than half (56%) say their mental health is a concern.
- Just 37% rate their ability to switch off from work as "good" (down from 45% in 2022).
- 54% of women say their physical health is good, a substantial decline from 65% in 2022.

Additionally, less than half of respondents (42%) rate their work/life balance as good or extremely good. And 43% of respondents say they feel judged by the hours they are present/online versus the quality of their work, suggesting a prevailing culture of presenteeism.



How would you rate the following elements of your life today?

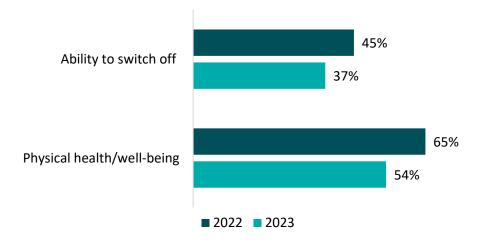


Chart shows percentage answering "good" or "extremely good"

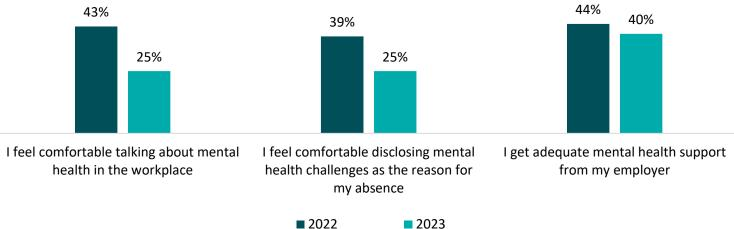


Fewer women feel comfortable discussing or disclosing their mental health at work

Stigma around mental health remains: **Only a quarter of respondents feel comfortable discussing mental health in the workplace**, down significantly from 43% in 2022. And while nearly a third of women have taken time off work for mental health reasons, **only 25% feel comfortable disclosing the reason for their absence**, down from 39% last year.

Only 40% believe they get adequate mental health support from their employer (down from 44% in 2022).

Which of the following statements are true for you?



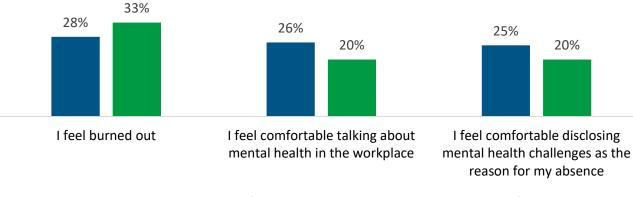


Women in ethnic minority groups are facing higher levels of burnout



As in 2022, **respondents in ethnic minority groups are more likely to feel burned out than those who are not in a minority group.** They are also less likely to feel comfortable talking about their mental health in the workplace and giving it as a reason for absence.

Which of the following statements are true for you?*



Ethnic majority in country of residence Ethnic minority in country of residence

*Base sizes: ethnic majority in country of residence = 4,663; ethnic minority in country of residence = 337





2

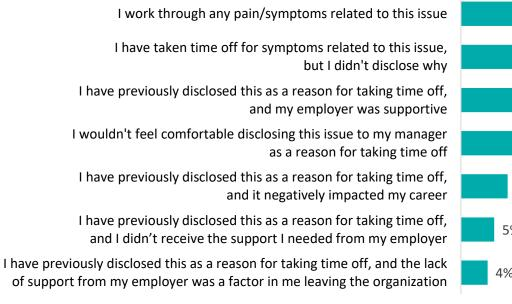
When it comes to women's health, many are suffering in silence

Women who experience challenges related to their menstrual health often work through their symptoms

15% of women surveyed report that they have experienced health challenges related to menstruation, with 41% of these women saying that they work through any pain or symptoms. Nearly one in five women who have taken time off for these symptoms did not disclose the real reason to their employer—perhaps unsurprising when 7% say that their career has been negatively affected by disclosing this in the past. Only 10% of affected women say they gave the real reason for taking time off and received support from their employer.

Most women (56%) believe it is very important for employers to offer paid leave for menstrual symptoms, but only 30% say their employer currently offers this.

Which of the following statements apply to you? (Menstruation)*



19% 10% 9% 7% 5% 41%



*Base size: 765 (those who chose to answer)

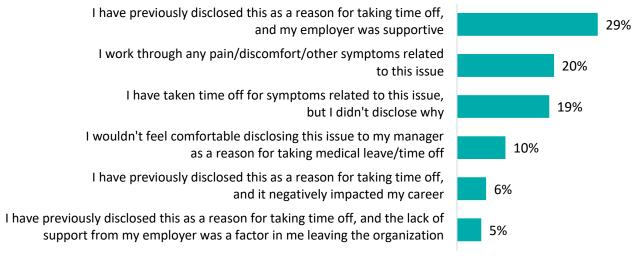
Challenges related to menopause—is stigma declining?

Women are less likely to work through challenging symptoms related to menopause than they are for those related to menstruation. Of the women who say they have experienced health challenges related to menopause (nearly 10% of respondents), two in 10 say they work through the symptoms.

When it comes to disclosing symptoms, 29% felt comfortable giving menopause as a reason for taking time off and received support from their employer.

As with menstruation, most women (52%) believe that employers should offer paid leave for menopause symptoms. Only 20% work for employers that offer this.

Which of the following statements apply to you? (Menopause)*



*Base size: 377 (those who chose to answer)



3

Factors outside of the workplace also take a toll



Outside of the workplace, women's rights, finances, health, and personal safety are top concerns

When asked about factors affecting women outside the workplace, our respondents are most worried about the rights of women (59% say this is their top concern). This is followed by financial security (58%), mental and physical health (both at 56%), and personal safety (54%).

Women who identify as LGBT+ are more likely to be concerned about the rights of women than those who do not identify as LGBT+. And women who are in ethnic minority groups are more likely to be concerned about their financial security than those who are not. They are also more likely to be concerned about their mental health.

How concerned do you feel about the following factors?

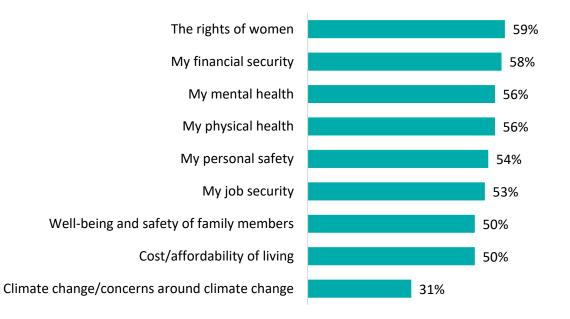
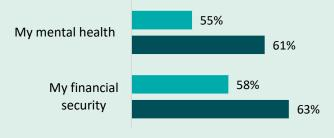


Chart shows % answering "very concerned" or "extremely concerned"

Under-represented groups have heightened concerns



Ethnic majority in country of residenceEthnic minority in country of residence

Chart shows % answering "very concerned" or "extremely concerned" Base sizes: ethnic majority in country of residence = 4,663; ethnic minority in country of residence = 337



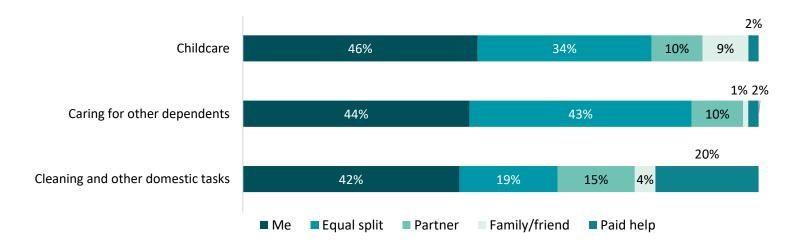
Chart shows % answering "very concerned" or "extremely concerned" Base sizes: LGBT+ women = 84; women not identifying as LGBT+ = 3,478

2023 Women @ Work Report

At home, women do most of the domestic work

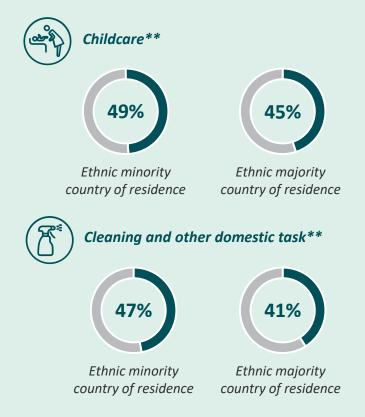
In addition to their paid work, women still bear most of the responsibility for domestic work at home. Nearly half (46%) of women who live with a partner and have children say they do most of the childcare, while 34% say that it is an equal split, and only 10% say that the majority falls to their partner. For those that care for other dependents, 44% say that the majority of care falls to them, while 43% say it's an equal split, and only 10% say the majority falls to their partner. 42% of women say they have the greatest responsibility for cleaning and domestic tasks, while 19% say it's an equal split and 15% say the responsibility falls to their partner.

In your household, who has the greatest responsibility for each of the following tasks?*



*Base sizes: 2,963 (all women who live with partners), except childcare = 826 and caring for other dependents = 124

Women in ethnic minority groups are more likely to do the majority of domestic tasks



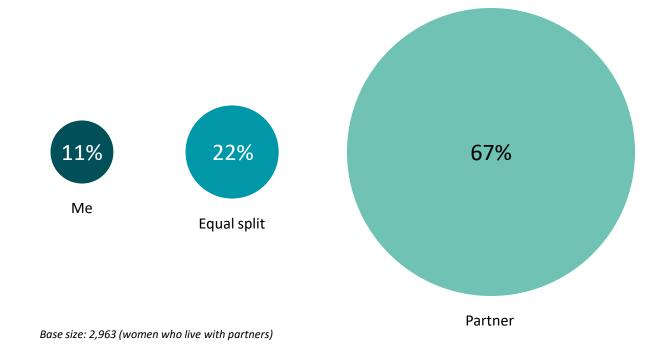
**Base sizes: those carrying out childcare—ethnic majority in country of residence, living with partner = 781; ethnic minority in country of residence, living with partner = 45 / cleaning and other domestic tasks—ethnic majority in country of residence, living with partner = 2772; ethnic minority in country of residence, living with partner = 191

2023 Women @ Work Report

Women are rarely the primary earners in a shared household, and many feel the need to prioritize their partner's career over their own

Only 11% of women who are in a relationship say they are the primary earner. The majority of them (67%) say it is their partner.

About a third (37%) of respondents say they feel they need to prioritize their partner's career over their own; the most common reason for this is that their partner earns more. This kind of reasoning has the potential to create a vicious circle: **Women's chances of earning more may diminish if they continue to prioritize their partners' career over their own.**



In your household, who is the primary earner/income source for the household?*





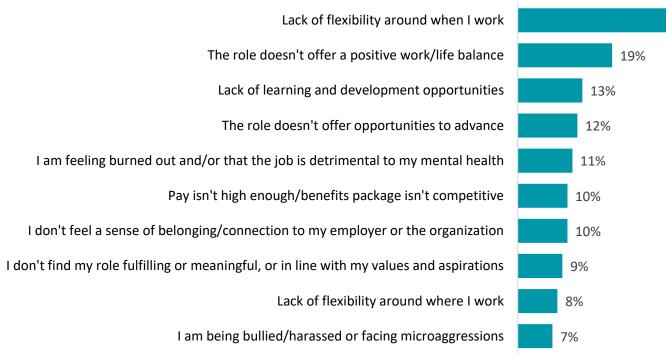
4

Women are seeking more flexibility and making career choices accordingly

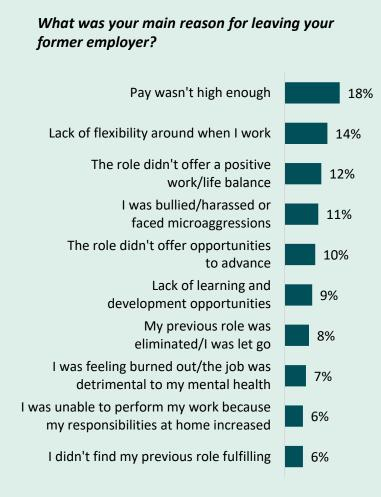
Lack of flexibility in working hours is driving women to quit

Flexible working is a critical expectation for the women in our survey—and a top factor in their career decisions. Yet less than a quarter of women say they have a high degree of flexibility over where and when they work, and lack of flexibility around working hours is one of the top three reasons cited by women who left an employer in the past year.

For women currently looking to leave their employer, lack of flexibility around working hours is the most cited reason—much more important than flexibility around location. For women who have left an employer in the past year, insufficient pay is the top reason, followed by lack of flexibility around when they work and a lack of work/life balance.



What is your main reason for wanting to leave your employer?



Base size: 912

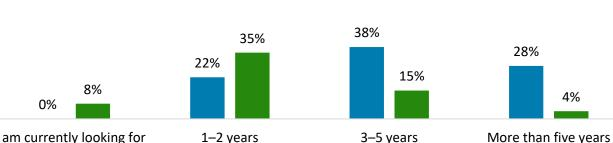
2023 Women @ Work Report

30%

Women with higher flexibility stay with employers longer

Nearly one in five women have left their employer within the past 12 months, which is more than in 2020 and 2021 combined. Looking ahead, around four in 10 women believe they will stay with their current employer for one to two years, and around one in 10 expect to remain for five years or more.

The research showed a correlation between the amount of flexibility that women experience and how long they plan to stay with their employer, with those experiencing high levels of flexibility more likely to stay longer-28% say they plan to stay for more than five years. Women with a lot of flexibility around where and when they work also report higher levels of productivity and loyalty to their employer.



How long do you expect to stay with your current employer?

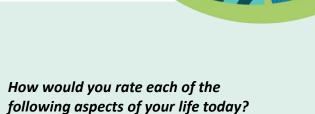
I am currently looking for 1–2 years a new role with a different organization

Women with high flexibility

Women with no flexibility

3–5 years

Base sizes: women with high flexibility = 526; women with no flexibility = 506





Women with high flexibility Women with no flexibility

Chart shows % answering "good" or "very good" Base sizes: women with high flexibility = 526; women with no flexibility = 506

2023 Women @ Work Report

Flexible working and positive work/life balance seem out of reach

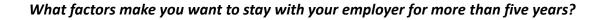
2023 Women @ Work Report

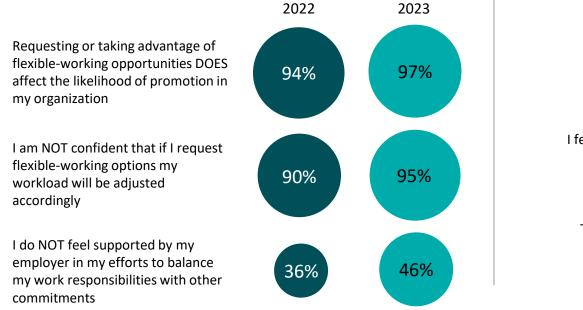
This year's research again shows the concerns that women have when it comes to the perceived impact of flexible working on their careers:

- 97% believe that requesting or taking advantage of flexible working would affect the likelihood of promotion in their company.
- 95% believe it is unlikely that their workload would be adjusted if they moved to a flexible working arrangement.

Positive work/life balance is the top reason why women want to stay with their employer, but nearly half say they do not feel supported by their employer when it comes to their efforts to balance their work responsibilities with other commitments.

Which of these statements is true for you?







Base size: 435 women who plan to stay with their employer for more than five years

5

Hybrid working is getting better—for some



Signs of progress for hybrid workers

A vast majority (74%) of women want hybrid work arrangements, while an additional 21% would prefer a fully remote position. Yet just under half of women currently have the option for hybrid or **remote work**, either because the nature of their work requires them to be on site or their employer has set requirements. These findings reinforce the importance of employers offering these work arrangements and getting them right.

> 5% 35% 38% 8% 36% 6% 21% Current Preferred

52%

Fully on-site (I must work at my employer's physical workplace to perform my duties)

I work both remote/at home and on site, but my employer has set requirements for how often and/or when I need to be in

I have full choice in where I work (any combination of remote/at home and on-site working)

Fully remote (my role is fully remote - i.e., I never go to a physical workplace or work on-site)

In 2022, one of the most concerning themes of our research was women's experiences with hybrid working—for example,

nearly 60% said they had experienced exclusion while working this way and nearly half said that hybrid working had given them less access to senior leaders.

This year's data shows that while organizations still have a lot to do to achieve a truly inclusive hybrid working approach, the situation has improved for some women. While almost four in 10 women still say they have been excluded from meetings, decisions and informal interactions when working in a hybrid way, this proportion is considerably lower than it was in 2022. And although 30% of women with a hybrid working model still say they have less exposure to senior leaders, this is also significantly lower than last year.



Base sizes: 2023 = 2,126 (women with a hybrid working setup); 2022 = 2,208 (women with a hybrid working setup)

Not having enough exposure to leaders

Those who have experienced the

a hybrid or remote environment

following behaviors in the past year in





Being excluded from meetings, decisions,

informal interactions

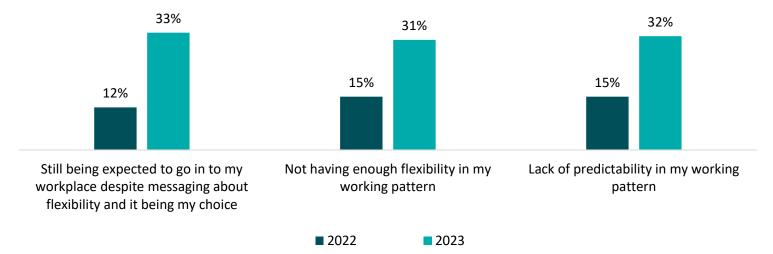


2023 Women @ Work Report

Lack of predictability and flexibility, and mixed messaging around hybrid expectations

Despite these improvements, this year has also seen a **significant deterioration in other aspects of women's experiences with hybrid working**. About a third say they have experienced a lack of predictability in working hours, with a similar proportion not having enough flexibility in their working pattern. A third also say they are expected to go in to the workplace despite messaging that says otherwise.

Have you experienced any of the following in the past year?*





Base sizes: 2023 = 2,126 (women with a hybrid working setup); 2022 = 2,208 (women with a hybrid working setup)



6

Non-inclusive behaviors remain but are declining—and more women are reporting microaggressions to their employers

Non-inclusive behaviors have fallen, but LGBT+ women are much more likely to experience them

Fewer women (44%) reported experiencing non-inclusive behaviors at work in 2023 than they did in 2022, with 88% of those behaviors being microaggressions. Despite the reduction in non-inclusive behaviors overall, it remains that nearly half of women have experienced these behaviors at work over the past year.

Women who identify as LGBT+ are considerably more likely to have experienced non-inclusive behaviors, with more than three-quarters reporting that they experienced them in the last 12 months. The survey shows they are 6% more likely to be excluded from informal interactions, and 8% more likely to not be invited to traditionally male-dominated activities.

Women in ethnic minority groups are also more likely to have experienced non-inclusive behaviors than those in the ethnic majority in their country, with 53% saying they have experienced microaggressions and/or harassment. The most commonly reported microaggressions experienced by these women are: having someone take credit for their idea, being given fewer opportunities to speak up in meetings compared with male colleagues, and being interrupted and/or talked over in meetings.

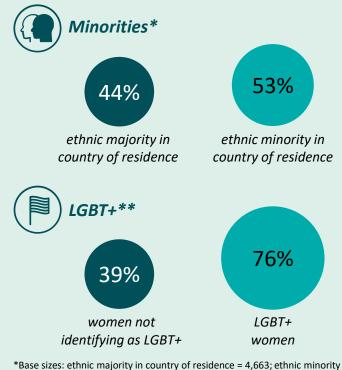
Those who said they have experienced microaggressions or harassment at work over the past 12 months



Base sizes: 2022 = 5,000; 2023 = 5,000 (those who agreed to answer)

Experiences of harassment and microaggressions are higher for women in ethnic minorities and LGBT+ women

Those who have experienced microaggressions and/or harassment over the past 12 months



*Base sizes: ethnic majority in country of residence = 4,663; ethnic minorit in country of residence = 337 **Base sizes: women not identifying as LGBT+ = 3,478; LGBT+ women = 84

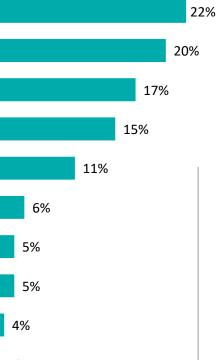
2023 Women @ Work Report

More women are reporting microaggressions to their employers

This year saw an improvement in the number of women reporting microaggressions to their employer—with 44% of those who suffered them reporting them, compared with around a quarter in 2022. However, concerningly, the proportion of those experiencing harassment who reported it to their employer fell slightly, from 66% in 2022 to 59% this year.

Which of the following behaviors have you experienced at work over the past 12 months?





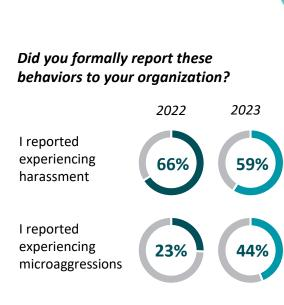




Chart shows 10 most commonly reported non-inclusive behaviors. Base size: 2,212

© 2023. For information, contact Deloitte Touche Tohmatsu Limited.

Many feel that the harassment or microaggressions they experienced weren't serious enough to report

As with 2022, the most cited reason for not reporting their experience to their employer was feeling that the behavior wasn't serious enough to report, with 44% citing this (an increase on last year). This perhaps reflects a preponderance this year of microaggressions that may be perceived by some as less deliberate or intentional, such as being talked over in meetings. Around one in 10 (12%) were concerned that the behavior would get worse if they reported it, slightly lower than in 2022.

Only 11% (compared with 24% in 2022) didn't think their complaint would be taken seriously enough—possibly suggesting a gradual cultural improvement. The same number of women cited a concern that their complaint would not be kept confidential, while one in 10 didn't report due to a concern that reporting would adversely impact their career—both showing a small increase since 2022.

Worryingly, one in 10 women who left their employer in the last 12 months did so because of bullying or harassment by colleagues or because they were experiencing microaggressions. In addition, 7% of women who are currently looking to leave their employer say that this is a reason.

Which of the following describes why you decided not to report the behavior(s)?

	I didn't feel that the behavior was serious enough to report	I was concerned that the behavior would get worse	l was concerned that my complaint would not be kept confidential	I didn't think my complaint would be taken seriously	I was concerned that reporting the issue would adversely impact my career
2022	34%	14%	6%	24%	6%
2023	44%	12%	11%	11%	10%

Base sizes: 2023 = 1,311; 2022 = 2,213

7

The Gender Equality Leaders are benefiting from doing it right



Respondents say organizations are falling behind on commitments to gender equality

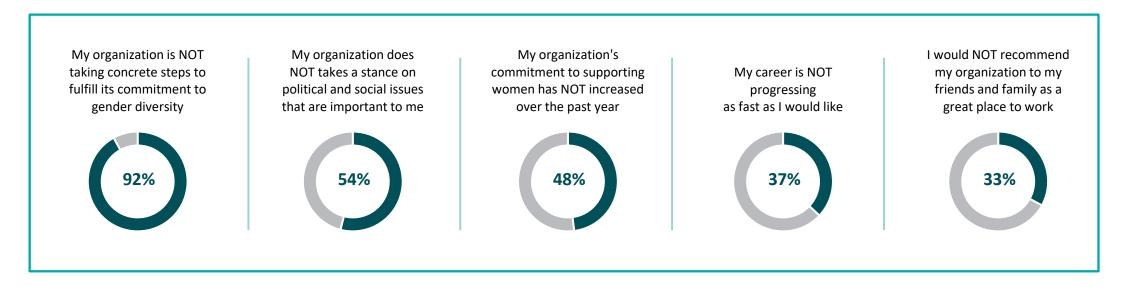


While gender equality in the workplace has long been a stated priority for many organizations, women are still not seeing enough meaningful action being taken. The vast majority (92%) do not believe that their employer is taking concrete steps to deliver on its commitment to gender equality, with nearly half (48%) also believing that there has been no increase in their employer's support for women over the past year.

When it comes to impact, nearly four in 10 (37%) believe that their career is not progressing as fast as they would like it to—and one-third of respondents would not recommend their employer to friends and family as a great place to work.

So how can employers take meaningful action and build the right culture for women to thrive? There are clear lessons to be learned from organizations that are getting it right.

Which of these statements are true for you?



Women who work for Gender Equality Leaders report far higher levels of well-being and job satisfaction

As in the 2021 and 2022 research, we identified a group of organizations we call the Gender Equality Leaders. Women who work for Gender Equality Leader organizations agree with the following:



I feel confident to report when I encounter non-inclusive behaviors and microaggressions, without concern about career impact or reprisal



I feel supported by my employer in my efforts to balance my work responsibilities with other commitments



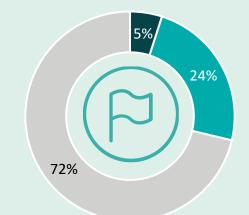
My career is progressing as quickly as I would like

Additionally, as in the past two years, our research also identified a group of "lagging" organizations. Women who work for these organizations disagree with all of the above statements.

Though the proportion of women who work for Gender Equality Leaders and Gender Equality Lagging Organizations remains the same as last year, once again the data demonstrates that women who work for Gender Equality Leaders report far higher levels of well-being and job satisfaction.

2023 Women @ Work Report

Gender Equality Leaders and Lagging Organizations



- Gender Equality Leaders
- Gender Equality Lagging Organizations
- Rest of sample

Base size: Gender Equality Leaders = 225; Gender Equality Lagging Organizations = 1189

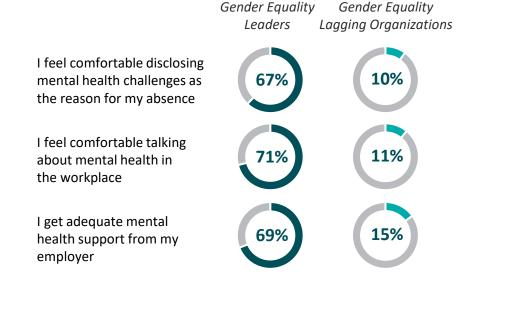
Women who work for Gender Equality Leaders benefit from high levels of support



Women who work for Gender Equality Leader organizations receive a high level of support from their employer, and work in more inclusive environments. More than three-quarters (78%) say their organization's commitment to supporting women has increased in the last year.

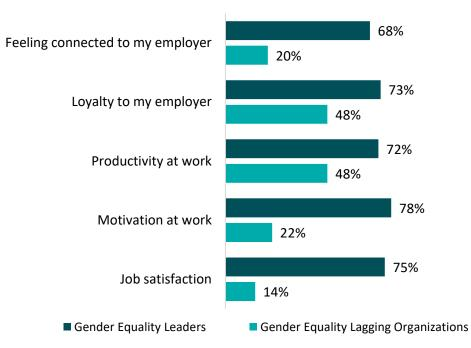
More than two-thirds (69%) of women who work for Leader organizations say they get adequate mental health support from their employer, compared with just 15% of women who work for Lagging organizations. They are also far more likely to say they feel comfortable talking about mental health in the workplace (71% vs. 11%). This support is paying off, with only 28% of women who work for the Leaders reporting that their stress levels are higher than they were a year ago, compared with almost three-quarters of those working for Lagging organizations. Just 4% of women who work for Gender Equality Leaders say they feel burned out.

They also report feeling much more connected to their employer, more productive, and far more motivated at work.



Which of the following are true for you?*

How would you rate the following elements of your life today?



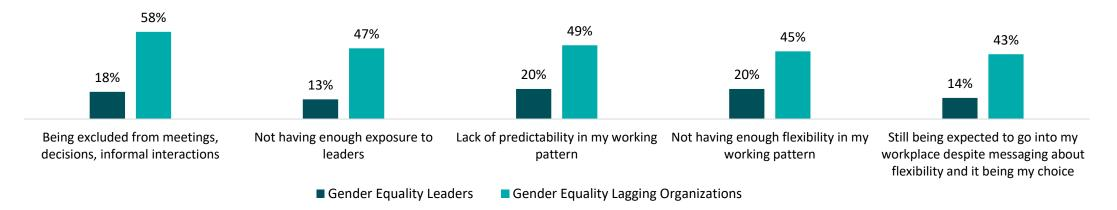
Gender Equality Leaders create better hybrid working experiences

Women working at Gender Equality Leader organizations are much less likely to have experienced non-inclusive behaviors than those at Lagging organizations.

As in 2022, this more inclusive culture carries through to the hybrid environment, with women who work for Gender Equality Leaders reporting more positive experiences with hybrid working. **Only 18% have felt excluded from meetings and only 13% say they do not have enough exposure to leaders.**

Gender Equality Leader organizations are reaping the rewards of building a more inclusive culture, with women far more likely to say they plan to stay with them for more than three years and none actively looking for new roles. Additionally, the vast majority (94%) say they would recommend their organization to their friends and family as a great place to work.

Have you experienced any of the following in the past year?*



*Base sizes: Gender Equality Leaders = 164; Gender Equality Lagging Organizations = 235

Our recommendations



This year's survey findings provide unique data-driven insights into the experiences of women in the workplace over the past year, showing us what has improved, what has stayed the same, and what has become worse.

The survey also shows what can happen when companies get it right. The positive impact is clear and unequivocal, yet this year the vast majority of women say they do not believe that their employer is taking concrete steps to deliver on commitments to gender equality.

What can employers do to move the needle on gender equality in the workplace? Here is where they can start:

Learn from the Gender Equality Leaders—and embed the three core enablers

This is the third year that our survey has identified women who work for companies that are getting it right—the Gender Equality Leaders. The data is clear: among other things, women who work for Gender Equality Leaders are more engaged and have higher levels of well-being and job satisfaction. They report lower levels of stress and burnout and are more likely to feel connected to their employer. For these women there are three factors in common: all feel comfortable reporting non-inclusive behaviors; all feel supported by their employers on work/life balance; and all believe their career is progressing as fast as they would like. Companies looking to learn from these gender equality leading organizations can start with these three critical enablers:

- Provide a fully inclusive and respectful culture;
- Take an enabling approach to work/life balance—for example, through embedding and embracing the benefits of flexible working and hybrid working; and
- Create development and progression opportunities for women.



Focus on providing adequate mental health support—and be relentless about removing stigma

Despite fewer women feeling burned out this year, the survey provides concerning findings when it comes to mental health. With over a third saying their mental health is poor or very poor and around half reporting stress levels that are higher than they were a year ago, it's important that organizations provide support and tackle workplace stigma. Yet fewer women than last year say they get adequate mental health support from their employer and the level of comfort in talking about mental health at work has dropped significantly to only a quarter of women. This picture—of increased stress and decreased support—will likely continue unless employers actively address it. Leaders must make it a priority, share lived experiences, and create an environment where it's OK to not be OK—accompanied by stigma-free access to support. Employers must also go beyond providing support to embed well-being in ways of working, including proactively tackling the "always on" culture that still exists for too many women.

Our recommendations





Understand the impact of women's health—talk about it and take steps to address it

With a quarter of respondents experiencing challenges when it comes to menstrual health or menopause, women's health is something that organizations cannot ignore. The impact of these health challenges is significant, as is the stigma that clearly remains in the workplace.

This year's findings highlight not only the importance of employers adopting policies to support women when they experience challenges and symptoms related to menstrual health and menopause, but also the need to recognize its impact and remove the stigma that exists. This includes enabling managers to understand symptoms and be able to have a discussion when appropriate, as well as encouraging people to be open about their experiences without fear of penalty or being judged.



Fully commit to flexible working—and enable it for all through a supportive culture

Once again, our survey identified challenges when it comes to flexible working, indicating a lack of meaningful progress over the past three years. The impact is clear: lack of flexibility is one of the top three reasons women left their employers over the past year (with more women having changed jobs during this time than in 2020 and 2021 combined); and it is the top driver for those women who are currently looking to change employers. While many companies undoubtedly have policies on flexible working, women who want to use them still do not see a way of doing so without risk, with almost all women believing that even asking for flexible working will adversely impact their career.

To attract and retain women, companies need to act urgently—not only by providing appropriate flexible working policies, but by creating environments in which people feel empowered and trusted to work in the way that best works for them. Employers should educate managers and leaders on the benefits of enabling flexibility and the ways that this can be done, as well as allay any concerns that women may have when it comes to career impact. And these policies should be available to all, as flexibility is important to many people regardless of gender.





Continue to address non-inclusive behaviors—and make it count

While fewer of this year's respondents report experiencing non-inclusive behaviors, 44% of women experienced such behaviors at work over the past year—most of which were microaggressions. More than half didn't report these experiences to their employers, and with the most cited reason for this was being that respondents felt that the behavior wasn't serious enough to report. Thus, while some progress has been made, employers still have work to do. This means leading from the top, implementing reporting procedures that make it simple and easy to report non-inclusive behaviors of any type, educating on non-inclusive behaviors and their impact, and—importantly—instilling confidence in women that the right action will be taken should they make a report.



Understand intersectionality and its impact—and address it

The experiences of LGBT+ women and women in an ethnic minority are worse than the overall respondent base when it comes to a number of the challenging issues highlighted in this report. For example, when it comes to mental health these women are less likely to feel comfortable about taking time off or to feel they will get adequate support at work. Women in an ethnic minority are also more likely to feel burned out. In addition, both LGBT+ women and women in an ethnic minority are significantly more likely to experience microaggressions at work than the overall respondent base. This worrying trend may help explain why nearly half of these women say they would not recommend their employer to friends or family.

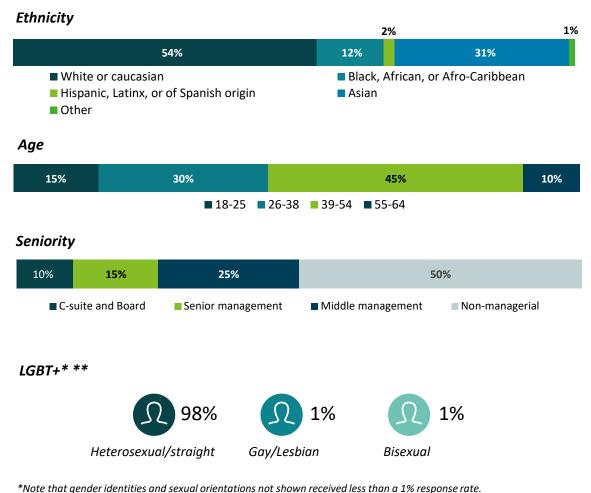
To address this concerning trend, employers need to be aware of and address the impact of intersectionality. They should start by seeking to better understand the make-up of their organization, including the intersections of different identities. Organizations need a clear plan and actions agreed on by senior leadership. This may include introducing new policies and processes, or flexing existing ones, alongside a focus on interventions that enable an inclusive culture for all.



Methodology

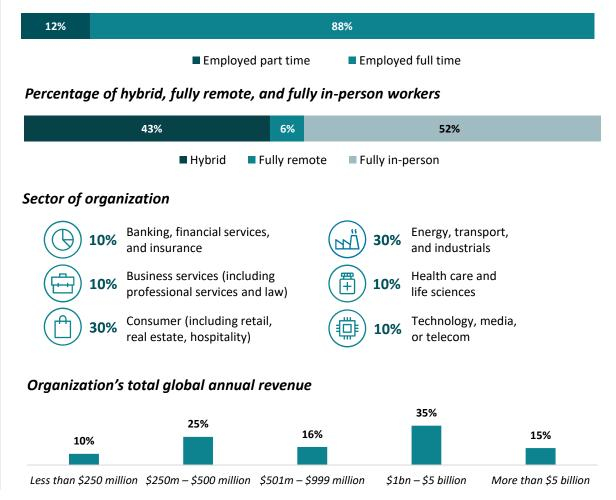
We surveyed 5,000 women across 10 countries and sectors between October 2022 and January 2023.

Countries surveyed: Australia, Brazil, Canada, China, Germany, India, Japan, South Africa, the United Kingdom, and the United States.



**Respondents were able to opt out of answering a question about their sexuality. The base size for this question was 3,567

Employment Status



Deloitte.

Deloitte refers to one or more of Deloitte Touche Tohmatsu Limited ("DTTL"), its global network of member firms, and their related entities(collectively, the "Deloitte organization"). DTTL (also referred to as "Deloitte Global") and each of its member firms and related entities are legally separate and independent entities, which cannot obligate or bind each other in respect of third parties. DTTL and each DTTL member firm and related entity is liable only for its own acts and omissions, and not those of each other. DTTL does not provide services to clients. Please see www.deloitte.com/about to learn more.

Deloitte provides industry-leading audit and assurance, tax and legal, consulting, financial advisory, and risk advisory services to nearly 90% of the Fortune Global 500[®] and thousands of private companies. Our professionals deliver measurable and lasting results that help reinforce public trust in capital markets, enable clients to transform and thrive, and lead the way toward a stronger economy, a more equitable society and a sustainable world. Building on its 175-plus year history, Deloitte spans more than 150 countries and territories. Learn how Deloitte's approximately 415,000 people worldwide make an impact that matters at www.deloitte.com.

This communication contains general information only, and none of Deloitte Touche Tohmatsu Limited ("DTTL"), its global network of member firms or their related entities (collectively, the "Deloitte organization") is, by means of this communication, rendering professional advice or services. Before making any decision or taking any action that may affect your finances or your business, you should consult a qualified professional adviser.

No representations, warranties or undertakings (express or implied) are given as to the accuracy or completeness of the information in this communication, and none of DTTL, its member firms, related entities, personnel or agents shall be liable or responsible for any loss or damage whatsoever arising directly or indirectly in connection with any person relying on this communication. DTTL and each of its member firms, and their related entities, are legally separate and independent entities.

© 2023. For information, contact Deloitte Global